MEEDER Semi-Annual Shareholder Report June 30, 2024

Conservative Allocation Fund

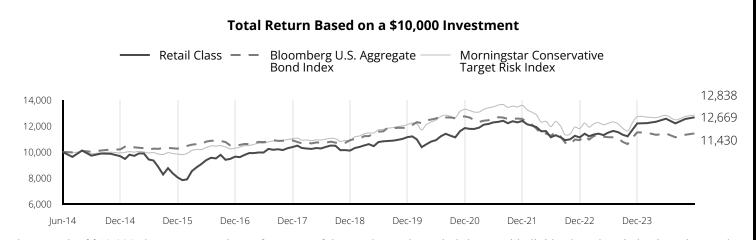
Fund Overview

This semi-annual shareholder report contains important information about the Conservative Allocation Fund for the period of December 31, 2023, to 6/30/2024, as well as certain changes to the Fund. You can find additional information about the Fund at meederinvestment.com/mutual-funds. You can also request this information by contacting us at 866.633.3371.

What were the Fund's costs for the period?

(based on a hypothetical \$10,000 investment)

Class Name	Cost of \$10K Investment	Cost Paid as % of \$10K Investment
Retail Class	\$61.84	1.22%



The Growth of \$10,000 chart compares the performance of the Fund over the period shown with dividends and capital gains reinvested to the Fund's benchmark. Benchmark indices are unmanaged and do not reflect the deduction of expenses associated with a mutual fund, such as investment management and accounting fees.

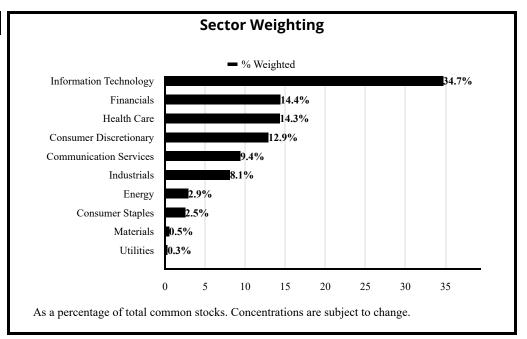
The performance data shown represents past performance, which does not guarantee future results. The investment return and principal value of an investment will fluctuate so that an investor's shares, when redeemed, may be worth more or less than their original cost. Current performance may be lower or higher than the performance data quoted. For current month-end performance data, please visit our website at www.meederfunds.com.

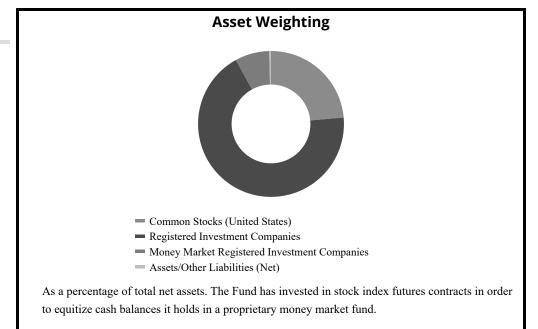
Fund Statistics		Average Annual Total Returns			
Total Net Assets	\$133,249,326		1	5	10
# of Portfolio Holdings	136		Year	Year	Year
Portfolio Turnover Rate	72%	Retail Class	10.26%	3.31%	2.39%
Advisory Fees and Waivers	321,819	Bloomberg U.S. Aggregate Bond Index	2.63%	-0.23%	1.35%
		Morningstar Conservative Target Risk Index	5.18%	1.86%	2.53%

What did the Fund invest in?

Top 10 Holdings				
Fidelity Total Bond Fund - Class Z				
Baird Core Plus Bond Fund - Class I	16.7%			
Frost Total Return Bond Fund - Class I	8.7%			
Dodge & Cox Income Fund - Class I	5.5%			
Fidelity Advisor High Income Advantage Fund - Class Z	5.2%			
BrandywineGLOBAL High Yield Fund - Class I	5.2%			
iShares 20+ Year Treasury Bond ETF	5.1%			
Eaton Vance Emerging Markets Debt Opportunities Fund - Class R6	3.4%			
Berkshire Hathaway Inc	2.3%			
Microsoft Corp				
As a percentage of total net assets. Holdings exclude				

short-term investments and derivatives.





Availability of Additional Information

For additional information about the Fund, including its prospectus, financial information, holdings, proxy voting information and other important materials, scan the QR code or visit www.meederinvestment.com/meeder-funds-resources.

Householding

To reduce fund expenses, only one copy of most shareholder documents are delivered to shareholders with multiple accounts at the same address. If you wish to receive copies of this document for each account, please contact the Meeder Funds at 866.633.3371 or contact your financial intermediary.

Retail Class FLRUX







Semi-Annual Shareholder Report June 30, 2024